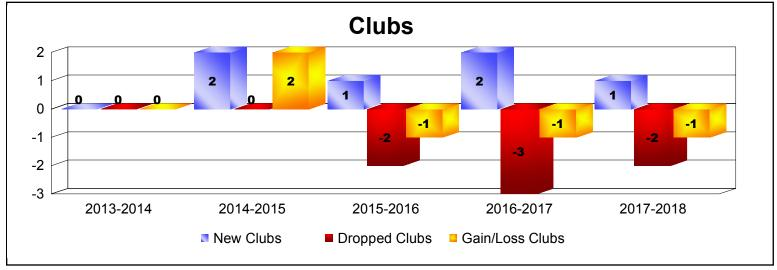
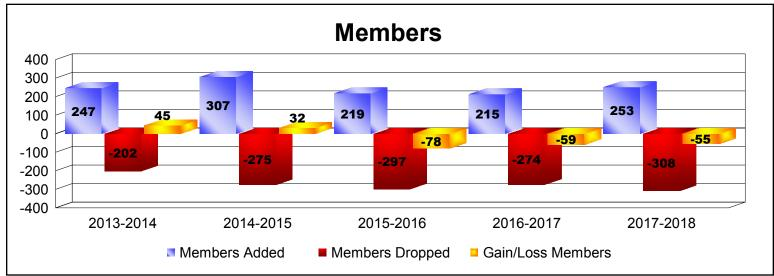
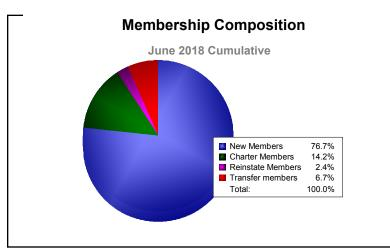
District C 2

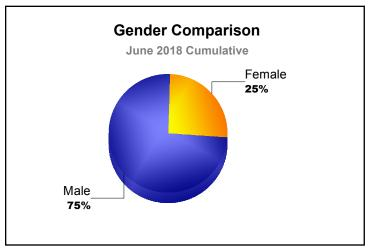
As of June 2018 Cumulative

Year	New Clubs	Dropped Clubs	Gain/ Loss Clubs	New Members	Charter Members	Reinstate Members	Transfer Members	Total Member Added	Total Members Dropped	Gain/ Loss Members
2013-2014	0	0	0	210	1	12	24	247	-202	45
2014-2015	2	0	2	221	57	11	18	307	-275	32
2015-2016	1	-2	-1	174	18	5	22	219	-297	-78
2016-2017	2	-3	-1	150	48	5	12	215	-274	-59
2017-2018	1	-2	-1	194	36	6	17	253	-308	-55
Average	1	-1	0	190	32	8	19	248	-271	-23









MBR0065 Page 1 of 1 8/27/2018 9:25:15AM